

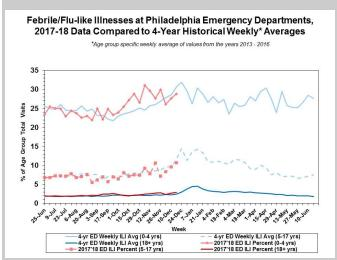
PHILLY FLU FINDINGS

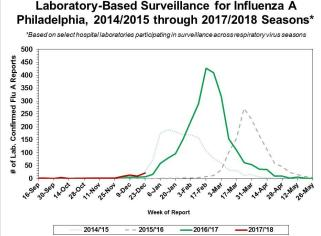
Philadelphia Department of Public Health Seasonal Influenza Surveillance Report MMWR Week 51: Dec 17—Dec 23 2017

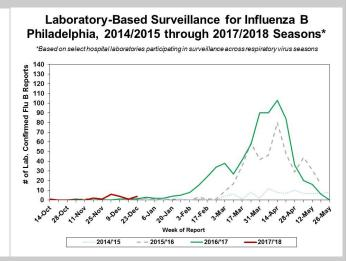
Philadelphia Influenza Activity

Please note these data are provisional and subject to change.

Febrile/flu-like illnesses at emergency departments increased for all age groups. Sentinel hospital laboratory surveillance for influenza A or B also demonstrated increases in detections among respiratory specimens. There were 10 reports of severe influenza (Philadelphia resident, positive by rapid test, PCR or culture, and hospitalized for ≥ 24 hrs.) during this time frame, of which 6 of hospitalizations were due to influenza A. No influenza-associated deaths have been reported thus far this season. There was 1 influenza outbreak (≥ 1 case of laboratory confirmed influenza case) reported in a long term care facility this week.







Pennsylvania

The Pennsylvania Department of Health (PADOH) has reported "widespread" influenza activity, which is defined by CDC as influenza activity that is increasing in at least half the regions of the state. According to PADOH, the southeast region is experiencing the greatest amount of influenza activity. From 10/01/17 to 12/23/17, there have been 3,516 reports of influenza (positive by rapid test, PCR, or culture). The majority of influenza throughout the state has been identified as influenza A (2983 reports, 84.8%). Three influenza related deaths have been reported this season, two during week 51.

United States

Influenza activity increased sharply throughout the U.S. during week 51. Widespread transmission was reported in 36 states, while 13 states and Puerto Rico reported regional activity. Local activity was reported for 1 state.

The percentage of respiratory specimens that tested positive for influenza increased during week 51. Specifically, 28,394 specimens were tested at US clinical laboratories, and 6,373 (22.4%) specimens tested positive for influenza. Of those positive, 5,527 (86.7%) specimens tested positive for influenza A and 846 (13.3%) specimens tested positive for influenza B. Among the 831 positive influenza specimens received by public health laboratories for confirmatory testing and subtyping, 740 (89%) were influenza A and 91 (11%) were influenza B. Of the influenza A specimens, 652 (88.1%) were subtyped as H3N2.

During October 1-December 23, 2017, CDC has antigenically or genetically characterized 648 influenza viruses [73 influenza A(H1N1)pdm09, 405 influenza A(H3N2), and 170 influenza B viruses] collected by U.S. laboratories. The majority of influenza viruses collected were characterized antigenically and genetically as being similar to the cell-grown reference viruses representing the 2017-2018 Northern Hemisphere influenza vaccine viruses. No viruses were resistant to oseltamivir, and peramivir. 12 influenza-associated pediatric deaths have been identified nationally this season, 3 during week 51. Two novel infections of influenza A (1 H3N2v and 1 H1N1v) were identified this season in persons who reported direct contact with swine. No human to human transmission has been identified.

Phone: (215) 685-6742 Fax: (215) 238-6947 Email: ACD@phila.gov Reporting requirements and forms are posted online at hip.phila.gov